Racing Series SL4000



Highlight Features



PUC combines the best attributes of both PVC and PU faux-leather into one. It retains the durability of PVC for everyday use, while maintaining the softness of PU for a low maintenance solution without

sacrificing comfort.



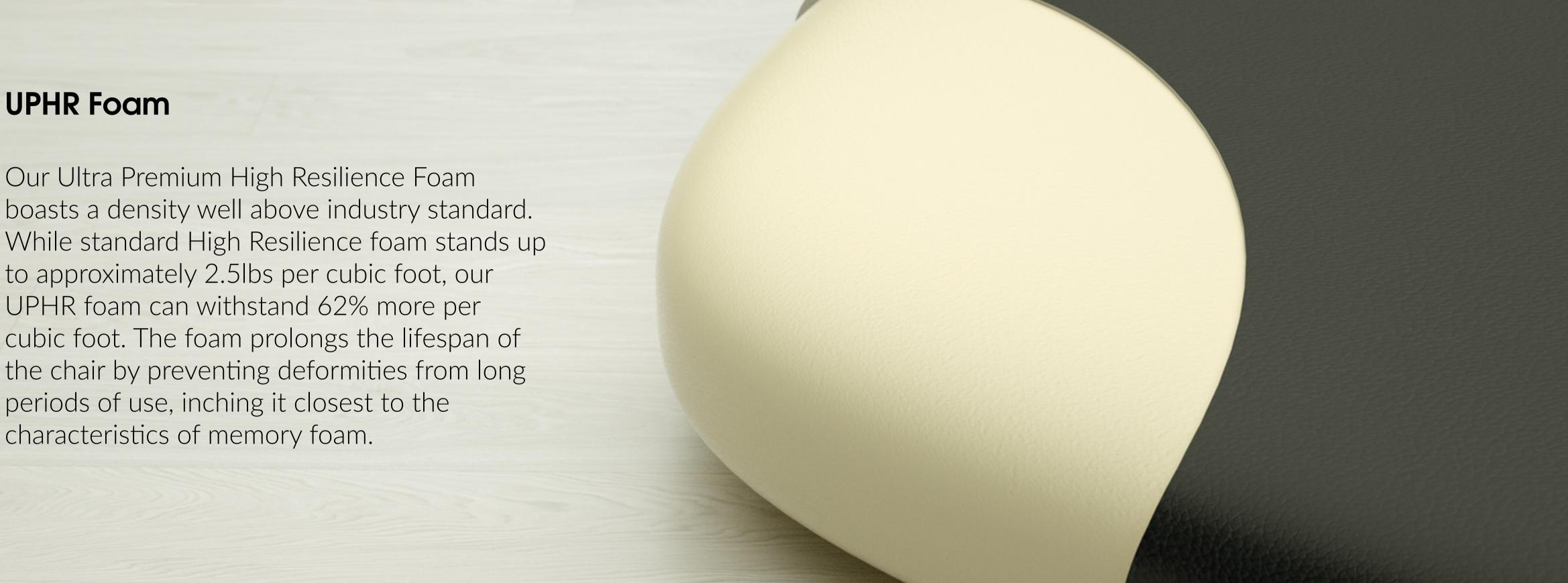
Effortless Assembly

Our patented "Slide-in" hardware allows for a quick and easy one-person assembly. The chair can be assembled in seconds by simply sliding the backrest into the seat, removing any alignment and hardware complexities for a hassle-free, one-person process.

Construction & Materials

UPHR Foam

Our Ultra Premium High Resilience Foam boasts a density well above industry standard. While standard High Resilience foam stands up to approximately 2.5lbs per cubic foot, our UPHR foam can withstand 62% more per cubic foot. The foam prolongs the lifespan of the chair by preventing deformities from long periods of use, inching it closest to the



Penta RS1 Casters



The motorsports inspired style extends all the way down to the casters. Engineered to be carefree, the Penta RS1 Casters are coated with polyurethane (PU) for soft and smooth gliding on any surface. (color matching chair)

Aluminum Alloy 5 Star Base



As one of the critical support structure of the chair, the five star base is fabricated with aluminum alloy to provide stability, lightweight construction and lasting durability, providing the necessary strength to ensure longevity.

Steel Frame



The integrated steel skeleton that forms the shape of the gaming chair ensures longterm durability. The steel frame includes a 10 year warranty, keeping you secure and stable throughout any intense gameplay.

Gas Lift

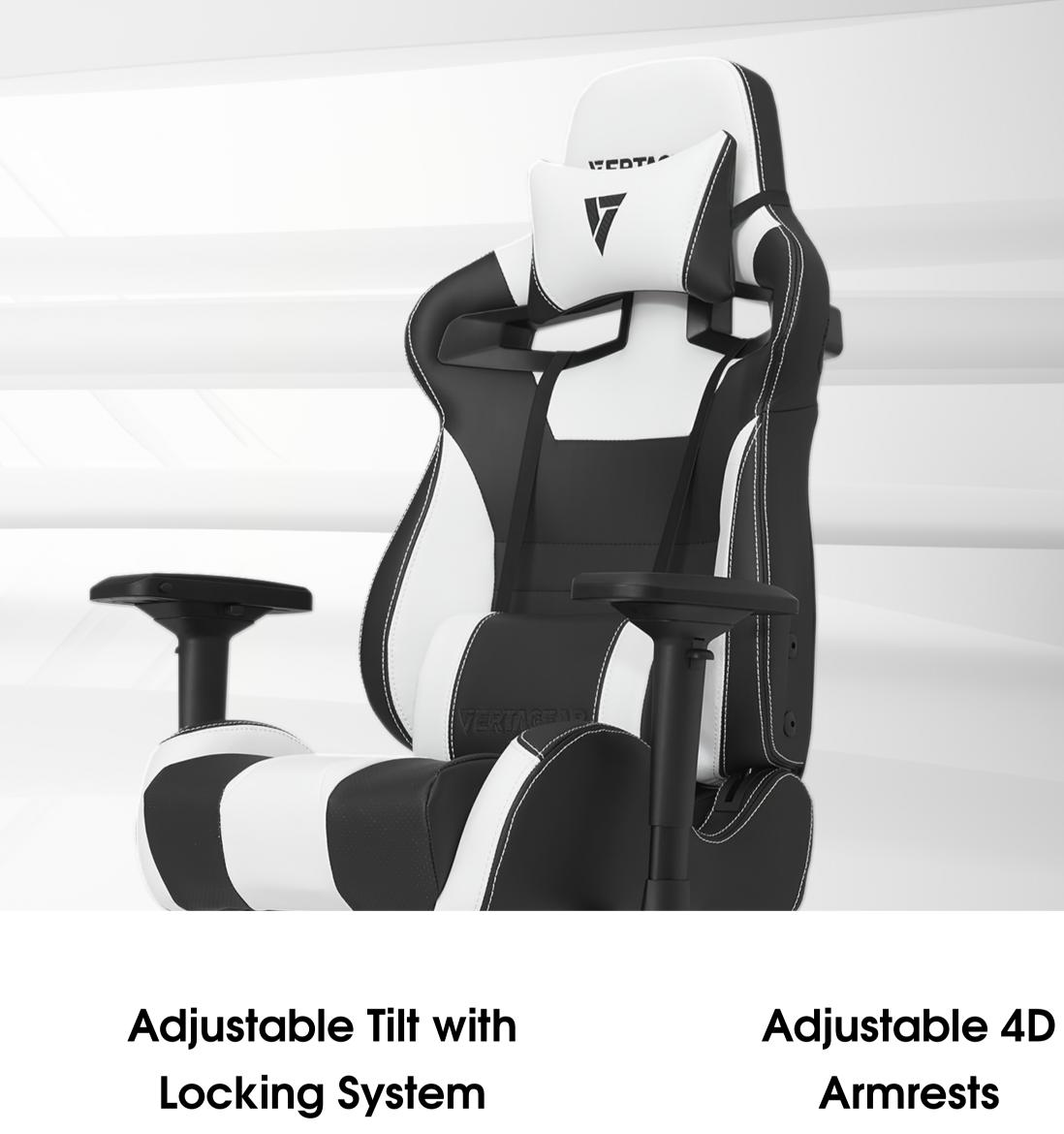


The SL4000 is supported with an industrial grade class-4 gas lift, providing the extra adjustability you need. Set the chair to your preferred height, to keep you at an optimal level relative to your setup to prevent sore shoulders.

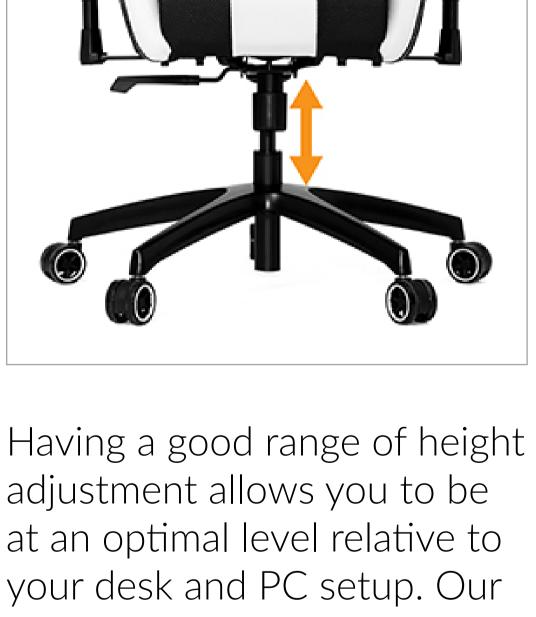
Posture Perfect Ergonomics

Lumbar Support & Neck support The SL4000 comes with our standard memory

foam neck and lumbar support, to give you the extra padding you need for any position. Both cushions are easily removable for increased adjustability and correct posture.

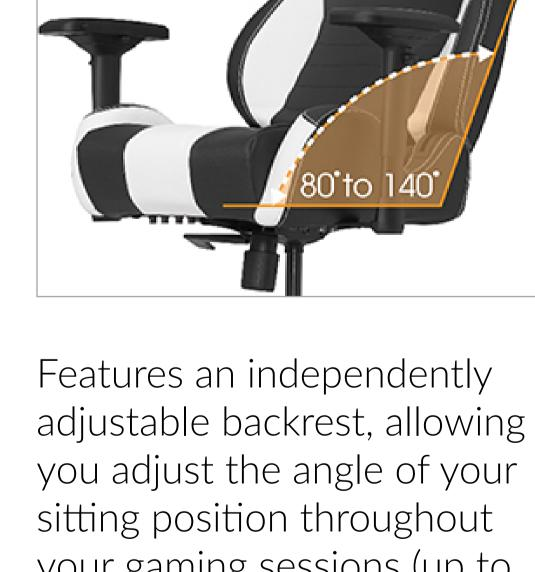


Adjustable Seat Height



chairs are ergonomically designed to cater to a wide range of body shapes and height for long-lasting comfort.

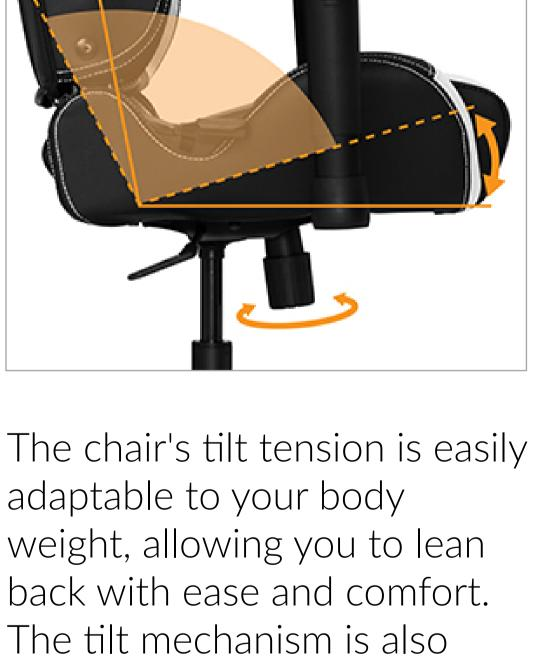
Adjustable Backrest



your gaming sessions (up to 140 degrees).

Model:

Colors:



engineered to be lockable in 4 different tilt positions.



comfortable and steady regardless of body shape and habit, to prevent sore shoulders.

Carbon Black / Red / Blue / Green / White White Edition-Black / Red / Blue / Green

Black Edition-

VG-SL4000

Specifications

Max Load: 150 kg / 330 lbs Recommended Height: up to 180cm / 5'11"

Recommended Weight: up to 90kg / 200lb Materials: Steel (frame), UPHR Foam, PUC Leather, Aluminum Alloy (base)

Package Dimension: $78 \times 72 \times 37.5 \text{ cm} / 31 \times 28 \times 15 \text{ in}$ Overall Height (incl. base): 1200-1300 mm / 47.25-51.27 in

525 mm / 20.7 in

520 mm / 20.5 in

25 kg / 55 lbs

Product Comparison

SL4000

SL2000

SL1000

Backrest Width (lumbar): 520 mm / 20.5 in

Backrest Width (shoulder):

PL6000

RGB LED Kit

Seat Width:

Net Weight:

Seat Depth: 445 mm / 17.5 in

Gross Weight: 28 kg / 62 lbs

PL4500 SL5000

Hygenn X						
Heavy Duty Base						
PUC						
Effortless Assembly						
Steel Frame						
UPHR Foam						
5 Star Base	Aluminum Alloy	Aluminum Alloy	Aluminum Alloy	Aluminum Alloy	Aluminum Alloy	Metal
Penta RS1 Caster	75mm/3"	65mm/2.5"	65mm/2.5"	65mm/2.5"	65mm/2.5"	65mm/2.5"
Armrests	4D	3D	4D	4D	2D	2D
Gas Lift	Class 4	Class 4	Class 4	Class 4	Class 4	Class 4
Recommended Height	175.3 - 203.2cm / 5'9" - 6'8"	up to 200cm / 6'6"	up to 193cm / 6'4"	up to 180cm / 5'11"	up to 193cm / 6'4"	up to 193cm / 6'4"
Recommended Weight	up to 169kg / 350lb	up to 120kg / 260lb	up to 120kg / 260lb	up to 90kg / 200lb	up to 110kg / 240lb	up to 110kg / 240lb