# **36" Induction Cooktop**

Benchmark® Series - Black with Stainless Steel Frame NITP668SUC





NITP668SUC Black with Stainless

Steel Frame

Also available in:

Frameless NITP668UC

FlexInduction® cooktop allows you to place your cookware wherever you want on the flexible cooking zone.

### **Features & Benefits**

FlexInduction® – provides even more flexibility by combining two cooking zones into one larger zone

12" dual-ring center cooking zone for large pots and pans

PowerMove™ – divides FlexInduction® into 3 preset power level zones. Simply move the cookware to change the power level

SpeedBoost® - adds even more power to speed up the cooking process

<b>Element Performance</b>		
Power of Full Zone Left & Right heating element	3,300 W	
Power of Full Zone Left & Right heating element (in boost)	3,600 W	
Power of Front Left heating element	2,200 W	
Power of Front Left heating element (in boost)	3,600 W	
Power of Back Left heating element	2,200 W	
Power of Back Left heating element (in boost)	3,600 W	
Power of Center heating element	3,300 / 2,200 W	
Power of Center heating element (in boost)	3,700 / 3,400 W	
Power of Back Right heating element	2,200 W	
Power of Back Right heating element (in boost)	3,600 W	
Power of Front Right heating element	2,200 W	
Power of Front Right heating element (in boost)	3,600 W	
Burners with booster	All*	
Element Size		
Dimension of Front Left heating element	7" x 8"	

Technical Details			
Watts	11,100 W		
Circuit breaker	50 A		
Volts	208-240 V		
Frequency	60 Hz		
Plug type	No plug		
Power cord length	37"		
Energy source	Electric		
Dimensions & Weight			
Overall appliance dimensions (HxWxD)	5/16" +4 1/8" x 37" x 21 1/4"		
Required cutout size (HxWxD)	4 1/8" x 34 7/8" x 20"		
Minimum distance from counter front	2 1/4"		
Minimum distance from rear wall	2"		
Net weight	50 lbs		

#### **Accessories—Optional**







HF7390230 10" AutoChef® pan



HEZ390512 Teppanyaki





used simultan

ADA	heating element	/ X O
	Dimension of Back Left heating element	7" x 8"
	Dimension of Center heating element	12", 9"
	Dimension of Back Right heating element	7" x 8"
lel Boost function may be aneously in 3 zones only.	Dimension of Front Right	7" x 8"

heating element

For help and assistance with Bosch accessories please visit: www.bosch-eshop.com/eshop/bosch/us or call 1-800-944-2904 Mon-Fri 5am to 6pm PST Sat 6am to 3pm PST

Notes: All height, width and depth dimensions are shown in inches. BSH reserves the absolute and unrestricted right to change product materials and specifications, at any time, without notice. Consult the product's installation instructions for final dimensional data and other details prior to making cutout. Applicable product warranty can be found in accompanying product literature or you may contact your account manager for further details.

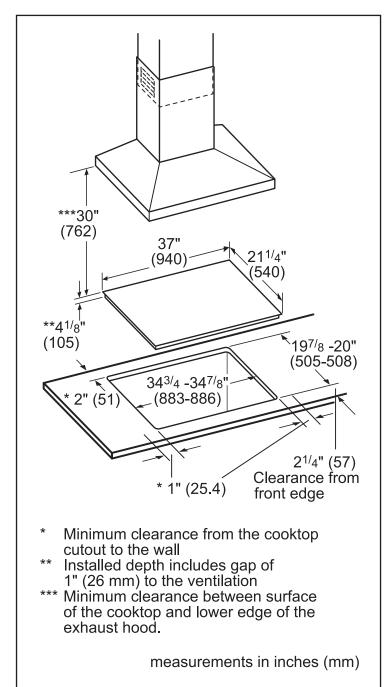
Warranties: Bosch warrants that the Product is free from defects in materials and workmanship for a period of three hundred and sixty-five (365) days from the date of purchase. The foregoing timeline begins to run upon the date of purchase, and shall not be stalled, tolled, extended, or suspended, for any reason whatsoever. This Product is also warranted to be free from cosmetic defects in material and workmanship (such as scratches of stainless steel, paint/porcelain blemishes, chip, dents, or other damage) to the finish of the Product, for a period of thirty (30) days from the date of purchase or closing date for new construction. This cosmetic warranty excludes slight color variations due to inherent differences in painted and porcelain parts, as well as differences caused by kitchen lighting, product location, or other similar factors. This cosmetic warranty specifically excludes any display, floor, "As Is", or "B" stock appliances.

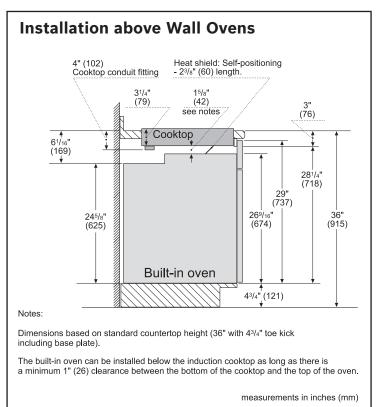
# **36" Induction Cooktop**

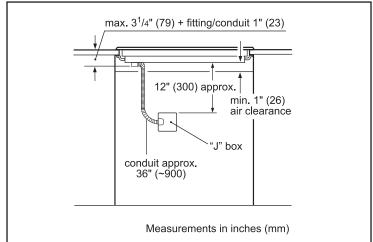
Benchmark® Series - Black with Stainless Steel Frame NITP668SUC



### **Installation Details**







For help and assistance with Bosch accessories please visit: www.bosch-eshop.com/eshop/bosch/us or call 1-800-944-2904 Mon-Fri 5am to 6pm PST Sat 6am to 3pm PST

Notes: All height, width and depth dimensions are shown in inches. BSH reserves the absolute and unrestricted right to change product materials and specifications, at any time, without notice. Consult the product's installation instructions for final dimensional data and other details prior to making cutout. Applicable product warranty can be found in accompanying product literature or you may contact your account manager for further details.

Warranties: Bosch warrants that the Product is free from defects in materials and workmanship for a period of three hundred and sixty-five (365) days from the date of purchase. The foregoing timeline begins to run upon the date of purchase, and shall not be stalled, tolled, extended, or suspended, for any reason whatsoever. This Product is also warranted to be free from cosmetic defects in material and workmanship (such as scratches of stainless steel, paint/porcelain blemishes, chip, dents, or other damage) to the finish of the Product, for a period of thirty (30) days from the date of purchase or closing date for new construction. This cosmetic warranty excludes slight color variations due to inherent differences in painted and porcelain parts, as well as differences caused by kitchen lighting, product location, or other similar factors. This cosmetic warranty specifically excludes any display, floor, "As Is", or "B" stock appliances.